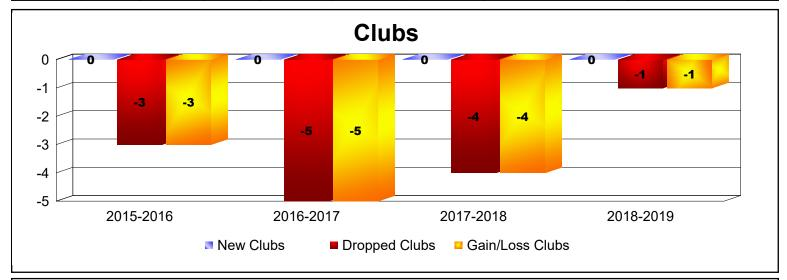
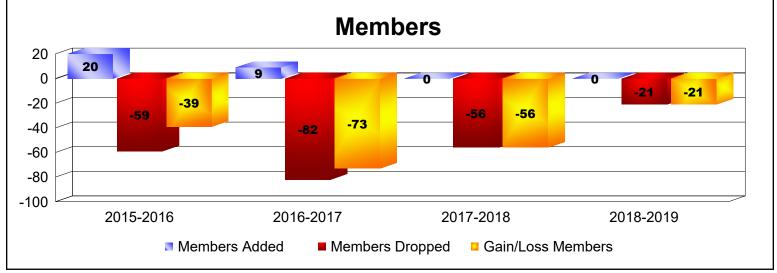
Disbanded DistrictsAs of June 2020 Cumulative

Year	New Clubs	Dropped Clubs	Gain/ Loss Clubs	New Members	Charter Members	Reinstate Members	Transfer Members	Total Member Added	Total Members Dropped	Gain/ Loss Members
2015-2016	0	-3	-3	20	0	0	0	20	-59	-39
2016-2017	0	-5	-5	9	0	0	0	9	-82	-73
2017-2018	0	-4	-4	0	0	0	0	0	-56	-56
2018-2019	0	-1	-1	0	0	0	0	0	-21	-21
Average	0	-3	-3	7	0	0	0	7	-55	-47







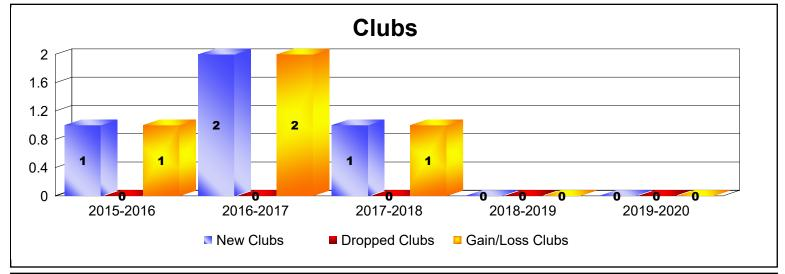


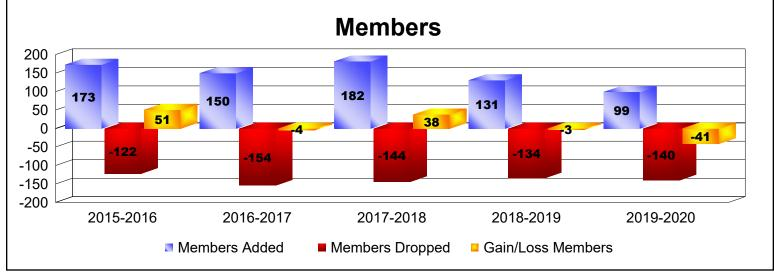
MBR0065 Page 1 of 1 7/7/2020 3:45:22AM

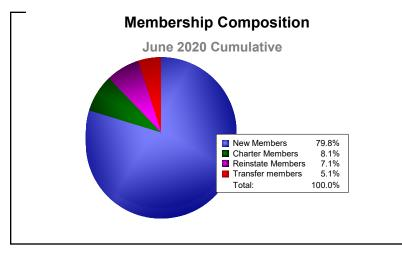
District 105 A

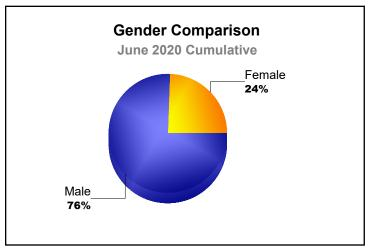
As of June 2020 Cumulative

Year	New Clubs	Dropped Clubs	Gain/ Loss Clubs	New Members	Charter Members	Reinstate Members	Transfer Members	Total Member Added	Total Members Dropped	Gain/ Loss Members
2015-2016	1	0	1	97	25	5	46	173	-122	51
2016-2017	2	0	2	76	53	12	9	150	-154	-4
2017-2018	1	0	1	146	23	3	10	182	-144	38
2018-2019	0	0	0	104	6	1	20	131	-134	-3
2019-2020	0	0	0	79	8	7	5	99	-140	-41
Average	1	0	1	100	23	6	18	147	-139	8









MBR0065 Page 1 of 1 7/7/2020 3:45:22AM